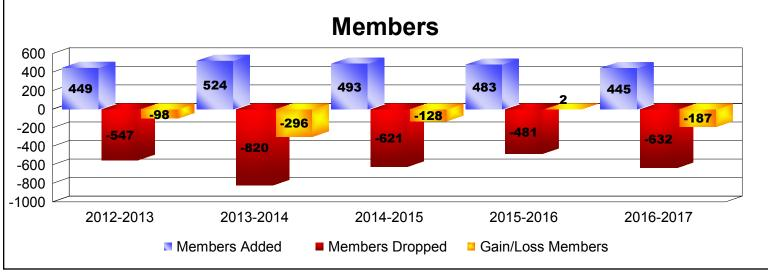
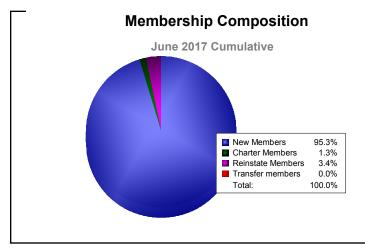
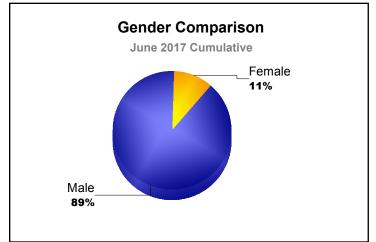
Year	New Clubs	Dropped Clubs	Gain/ Loss Clubs	New Members	Charter Members	Reinstate Members	Transfer Members	Total Member Added	Total Members Dropped	Gain/ Loss Members
2012-2013	2	-3	-1	375	65	6	3	449	-547	-98
2013-2014	2	-1	1	463	52	9	0	524	-820	-296
2014-2015	1	-2	-1	442	33	13	5	493	-621	-128
2015-2016	2	-1	1	423	41	13	6	483	-481	2
2016-2017	0	-7	-7	424	6	15	0	445	-632	-187
Average	1	-3	-1	425	39	11	3	479	-620	-141
$\begin{array}{c} 2 \\ 0 \\ -2 \\ -4 \\ -6 \\ -8 \end{array}$										
2012-2013 2013-2014 2014-2015 2015-2016 2016-2017 Image: New Clubs Image: Dropped Clubs Image: Gain/Loss Clubs 2016-2017										







MBR0065